Vincent Cavanagh

Typography Part I

Highlights from

Graphic Design Diploma Hornsby Tafe

Semester One 2015

Vincent Cavanagh is a young artist-illustrator, graphic designer and creative writer who is mid-way through a Graphic Design Diploma at Hornsby TAFE.

All of his projects have been handed in on time and according to project brief. As at 26 Jun 2015, two of this semester's units have received grades of 'competent with distinction'.

A newsletter is emailed 8 times a year with details of Vincent's latest work. If you would like to receive the newsletter, email pcav3473@bigpond.net.au with a request.







Illustrator Self Portrait

au.linkedin.com/in/vincentcavanagh/

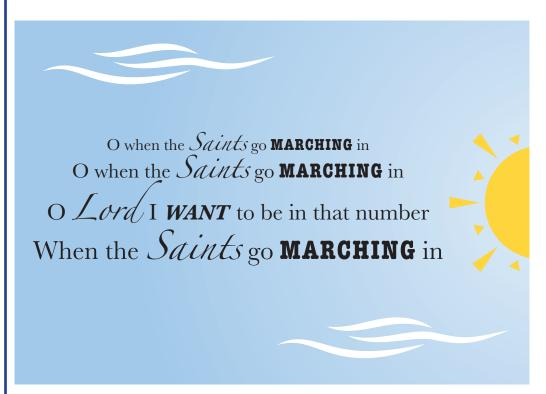


Lyrics Poster

Teacher: Keith Needham

Brief: Taking some lyrics, preferably the chorus, from a known or

favourite song, create an A3 animated and static poster.



Final Static 'Saints Go Marching In' Poster

Typography Part I Cont.


Ps

ld

Music CD Insert

Teacher: Keith Needham Brief: Design a 16 page Insert for

a Music CD.



'The SONGS of TAIZÉ' CD Insert Front Cover

Stay With Us

Stay with us O Lord Jesus Christ: Night will soon fall.

Then stay with us O Lord Jesus Christ: Light in our darkness.







Ubi caritas et amor, Ubi caritas Deus ibi est

(Where there is kindness and love, God Himself is there.)

© Ateliers et Presses de Taizé (A&PT), Communauté de Taizé, 71250 Taizé, France editions@taire fr

'The SONGS of TAIZÉ' CD Insert Page 11



prayer followed by breakfast. Then
the morning reflection is given by one
of the brothers, and time to either
pray or talk through a response to that
reflection. Midday prayer is followed by
lunch. After lunch there is an optional
time to have some song/music practice.
Then participants can choose to reflect
further on the theme or engage in some
practical work. Tea time is followed by
the workshops. After supper, Evening
prayer is celebrated followed by a vigil
of song and light. The day ends with
silence that continues until Morning

prayer the next day.

On Saturdays and Sundays the timetable is a little different, particularly with a Sunday celebration of the Eucharist.

A contribution to cover costs is expected, and the amount depends on where you live in the world.

The food is very simple.

For more information visit

'The SONGS of TAIZÉ' CD Insert Page 13

Typography Part II

Ps

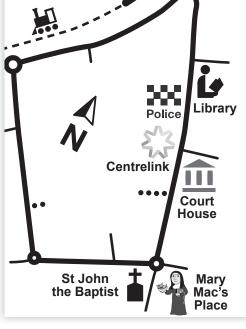




The Pitch


Teacher: Keith Needham

Brief: Create a 'Pitch' (Promotional Material) for a charity organisation.



Woy Woy Station

MMP Map





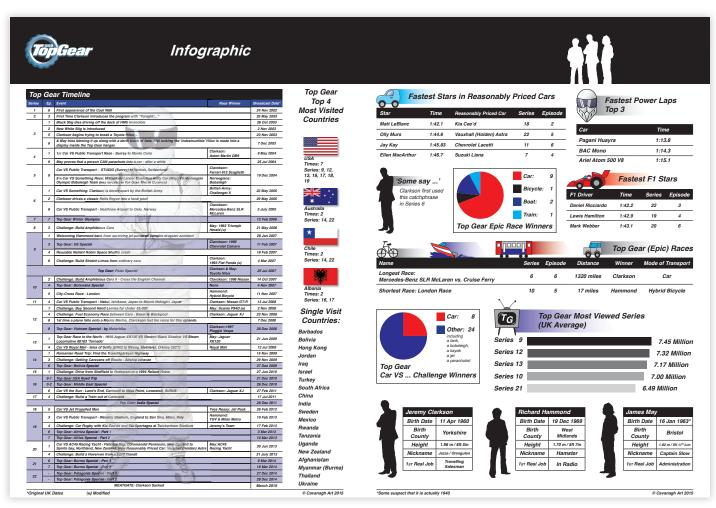


MMP Instream Image

Infographic: Top Gear (*Pre-16 June 2015*)

Teacher: Keith Needham

Brief: Design an infographic for a subject of your choice, eg. a favourite subject or something that you know about. 2 page magazine spread.





Illustrator-made 'TOP GEAR Hosts' Cutouts



Illustrator-element 'Stig's Helmet'

Final TOP GEAR Infographic

Graphic Design Practice




CBHunCC

Teacher: Howard Binns-McDonald Brief: Create a promotional campaign for a product/service/ website of your choice.



'Childrens Book Writers and Illustrators of the **Hun**ter and **C**entral **C**oast' Logo




E-Book Cover



'Free Plug Friday' Instream Image



Example of Instream Usage in Real Twitter Feed



Containing tried and tested advice about

Portfolio Preparation Crowd Funding Marketing with Social Media Pricing, Press Releases Self Publishing, Book Trailers and much more...

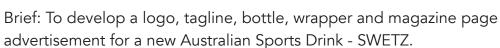
Now available from Amazon Kindle and Amazon Kindle Apps

<u>www.smarturl.it/CBHunCC1</u> (Rest of the World)

'Book Promotion' Instream Image

Swetz Bottle

Teacher: Howard Binns-McDonald





Single-page A4 Magazine Advertisment



Swiss Style-inspired Logo



SWETZ: Mint Elixir Wrapper



SWETZ: Citrus Tonic Wrapper



SWETZ: Tropical Boost Wrapper





DG Magazine Cover

Teacher/s: Keith Needham & Mark Hand

Brief: Create a Cover using the design brief for the 2014 DG Magazine competition. Cover must feature the work of a designer, and include the DG logo and black and white bar.



Final Photoshop Arrangement

Vincent Cavanagh



Final DG Magazine Cover

www.cavanaghart.com



Illustrator-made 'David Mellor Bus Shelter'

'David Mellor Post Box'



Illustrator-made 'David Mellor Lamp'

pcav3473@bigpond.net.au



Illustration Part I Cont.

Floating City

Teacher: Mark Hand

Brief: Create a Floating City using Photoshop and handdrawn elements. The majority of photographs had to be your own.





Hand-drawn Elements



Finished Floating City Picture

Watch Illustration/Poster


Teacher/s: Graeme Behrens & Keith Needham

Brief: Develop a watch in Illustrator from a photograph, and then create a single page (A4) magazine advertisement for it.



Finished Watch Illustration






Final A4 Advertisment Design





TAFE-Supplied Car Photo



Illustrator Wire Frame Screenshot



Finished Greyscale Illustration

Complex Car Illustration

Teacher: Keith Needham

Brief: Trace out a 3/4 view photo of a Car and use multiple Illustrator techniques to complete it in black and white.

Print Design Part I & Part II

Mob1: Mobile Broadband

Teacher: Jenny Shanley

Brief (A): Create the Logo

Brief (B): Given text only, design 3 brochures for 3 target markets:

Free At Heart; Going Places; Just Cruising





Colour and Black & White Mob1 Logos



Ps

Teacher: Jenny Shanley

Brief (C): Create 3D Holder







Photoshop-Coloured Mob 1 Holder

Vincent Cavanagh pcav3473@bigpond.net.au www.cavanaghart.com (02) 4341 0157 26 June 2015



Colour Swatch Cards and Packaging

Teacher/s: Jenny Shanley & Peter Ko

Brief: Design a set of six tri-colour swatches with example photographs and a package for them.





Front of Swatches and Back of Swatch Holder

Back of Swatches and Front of Swatch Holder







Bakery Identity Project

Teacher/s: Jenny Shannley & Peter Ko

Brief: Create a logo, stationery and packaging for a Bakery and Cafe with a homely, rustic and timeless feel to it.



'CHEZ POSSUM: Boulangerie et Café'

Logo



John Snow - Head Baker

Shop 3B/402 Ocean Road, Coogee, NSW 2034

Ph (02) 8324 3791 info@chezpossum.com

@chezpossum

www.facebook.com/chezpossum

CHEZ POSSUM Business Card: Head Baker



CHEZ POSSUM Coffee Cup Template



Final Group Photo of CHEZ POSSUM Packaging